

THE FUTURE OF AUTOMOTIVE WHEEL SENSING WITH GMR

By Ross Eisenbeis Allegro MicroSystems



Magnetic sensors are used extensively in modern vehicles, serving to measure the position of moving parts, rotation angles, and the flow of electric current. The versatility, reliability, and economy of these contactless silicon-based sensors make them uniquely suited for automotive and industrial applications.

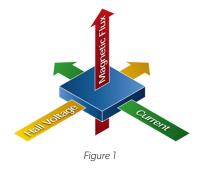
With the rise of vehicle electrification, computerized control systems, and subsystem reliability monitoring, it has become essential for systems to have accurate rotational information for each wheel of the vehicle. For decades, anti-lock braking systems (ABS) have relied on this information. Indirect tire pressure monitoring systems (iTPMS) detect abnormal tire inflation by calculating relative differences in wheel speed across tires. Traction control systems (TCS) maintain the stability of the vehicle by measuring wheel speed and adjusting power to keep the wheels rotating at a consistent speed. Torque vectoring brings dynamic vehicle control to incredible new levels by controlling the power applied to each individual wheel. And lastly, advanced driver assistance systems (ADAS), such as autonomous parking and collision avoidance, use wheel speed information for accurate and safe closed-loop control.

Hall-Effect Wheel Speed Sensors

All of these breakthrough technologies rely on semiconductor-based integrated circuits (ICs) that measure changes in magnetic fields and generate an incrementally encoded output that corresponds to the rotation of the tires. There are two common schemes for creating magnetic fields: a ring magnet with alternating magnetic poles can be affixed to the wheel, or a back-bias magnet can be attached to the sensor while a ferromagnetic target (such as an iron-based gear) is affixed to the wheel, deflecting the magnetic field as the wheel rotates.

One of the most commonly used methods of transducing magnetic fields into usable electrical signals has been the Hall effect. Hall-effect sensor ICs incorporate "Hall elements," which consist of a conductor (often doped silicon) through which current is applied, and side terminals that develop a voltage that is proportional to the magnetic field. Other circuits in the IC amplify the Hall voltage, convert it into digital information using an analog-to-digital converter (ADC), and apply digital processing to extract the most accurate signal and negate error introduced by temperature and offset effects. The end signal

that a wheel-speed sensor IC produces consists of a series of digital pulses that directly correspond to wheel rotation.



Hall-effect wheel-speed sensors normally provide raw speed accuracy to within 0.5 to 2 percent, and an allowable air gap range of 2 to 3 mm, depending on the target used. These sensors have long met the needs of standard braking systems and offered the flexibility to sense ring magnets or ferromagnetic targets when paired with a back-bias magnet.

Advancements in GMR technology

Within the last several years, we at Allegro have developed and refined state-of-the-art giant magnetoresistance (GMR) technology that excels in wheel-speed applications. Our GMR design produces more than 50 times the voltage of a Hall element when a magnetic field is applied, which translates to a monumental boost in signal-to-noise ratio (SNR). This allows the IC to sense at significantly larger air gaps and output a periodic signal with extremely low jitter. Allegro GMR uses what is called a "spin valve" architecture, which involves both a reference layer with a fixed magnetic orientation, and a free layer that aligns with the external magnetic field applied.

When a magnetic field is applied in the same direction as the reference layer, the GMR element has a relatively low resistance. When the field applied is perpendicular to the reference layer, the resistance of the element becomes higher. This change in resistance transduces the applied magnetic field into the electrical domain for the IC. At a physical level, the element's magnetic orientation affects the spin state of the electrons, which affects the rate of electron scattering and consequently changes the element's resistance (Cadugan, 2019).

Depending on the ring magnet target used, Allegro GMR wheelspeed sensors can be used with air gaps as large as 4 to 8 mm.

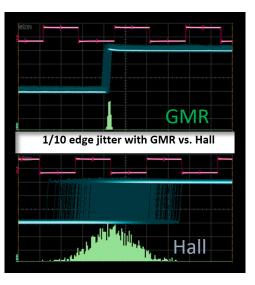


Figure 2

This reduces mechanical assembly tolerance requirements, opening the door to significant cost savings. Likewise, the additional clearance to the sensor provides margin for wheel runout and sudden air-gap changes caused by bumpy road conditions.

Reducing the amount of jitter translates to extremely accurate output that represents the precise motion of the wheel, down to as low as 0.02 percent of raw speed accuracy. This precision enhances iTPMS signal processing algorithms, making it possible to better distinguish proper tire inflation from abnormal conditions. Other advanced vehicle control systems can also benefit from the low-jitter speed signal. This breakthrough technology is already in high-volume production today.

Unlike some other magnetoresistive ICs used in the industry, Allegro GMR elements are monolithically integrated with the rest of the silicon for maximum reliability and minimal internal bond wires. Like their Hall-effect counterparts, GMR wheel-speed sensors also measure magnetic fields differentially to provide commonmode noise immunity and adaptability to changes in the system environment. Allegro wheel-speed sensors also accommodate a wide voltage range, are protected against reverse-battery conditions, are tested to standard electromagnetic compatibility (EMC) requirements, and are developed according to the ISO 26262 functional safety standard.

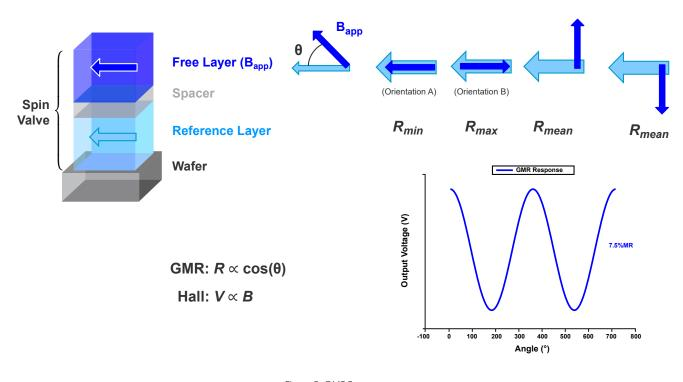


Figure 3: GMR Response

GMR Senses the Future

While driver-assistance systems such as cruise control, headlightangle correction, lane-departure warnings and rear cameras are common today, the industry is moving toward full autonomy for the future. This will take the form of autonomous parking, hands-free autopiloting, and eventually driverless taxis. The systems of tomorrow will require higher levels of safety scrutiny and sensor accuracy, and the Allegro team is constantly developing new technologies to meet evolving needs across industries and use cases.

We recently introduced the industry's first high-resolution wheel-speed sensor, the A19360. Using GMR technology to capture the precise magnetic signal, the IC digitally generates additional increments to provide vehicle systems with highresolution wheel rotation information. This new IC generates four times the resolution of standard wheel speed sensors (eight events per magnetic cycle), to provide an increment every 5 mm of typical tire rotation. Most importantly, the A19360 also incorporates patented algorithms that provide a consistent, stable output during vibration and sudden changes in air gap.

We're also innovating in gear tooth speed sensing, with the introduction of back-bias GMR technology. Offering unmatched large-air-gap performance and low jitter, this new technology is found in the ATS19480 (speed-only) and ATS19580 (speed-and-direction) devices, which have fully integrated back-bias magnets and capacitors for EMC robustness. These all-in-one sensors directly measure the rotation of ferrous gears and are designed for demanding automotive reliability.

Works Cited

Bryan Cadugan. (2019, July 2). Allegro ICs Based on Giant Magnetoresistance (GMR). Retrieved from Allegro Microsystems: https://www.allegromicro.com/en/insights-and-innovations/ technical-documents/allegro-ics-based-on-giant-magnetoresistance-gmr

Revision History

Number	Date	Description
-	February 19, 2021	Initial release
1	January 13,2022	Copy editing updates

Copyright 2022, Allegro MicroSystems.

The information contained in this document does not constitute any representation, warranty, assurance, guaranty, or inducement by Allegro to the customer with respect to the subject matter of this document. The information being provided does not guarantee that a process based on this information will be reliable, or that Allegro has explored all of the possible failure modes. It is the customer's responsibility to do sufficient qualification testing of the final product to insure that it is reliable and meets all design requirements.

Copies of this document are considered uncontrolled documents.

